# **MAGNUM** 3000 lb.

With Strap Bearings

### **Boat House**

## INSTALLATION INSTRUCTIONS

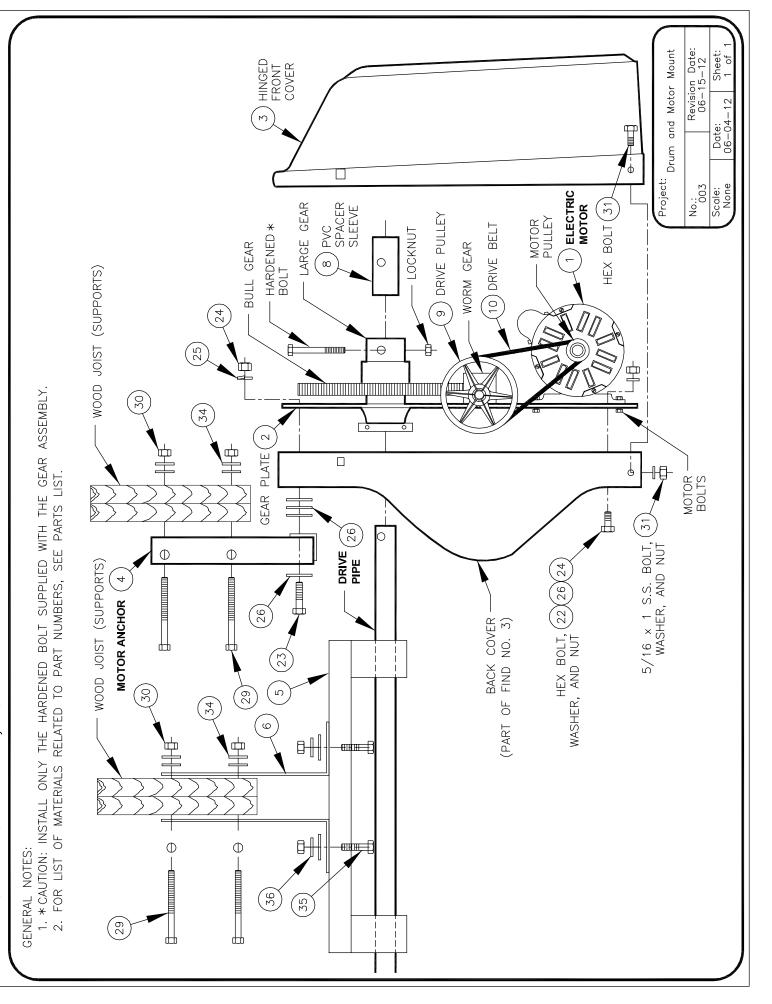
Boat Lifts Unlimited Odenton, Maryland 410-674-3100

### **Prior to installation:**

- a). To insure that the liftwill operate properly, Adequate electricity should be available. Electricity will also be needed to install the lift.
- b).If available ceiling joist are to be used, insure that they are not cracked or show any signs of decay.
- C). We recommend that he ceiling joist be doubled up 2 x 10 timbers.
- d). Obtain any required local permits.

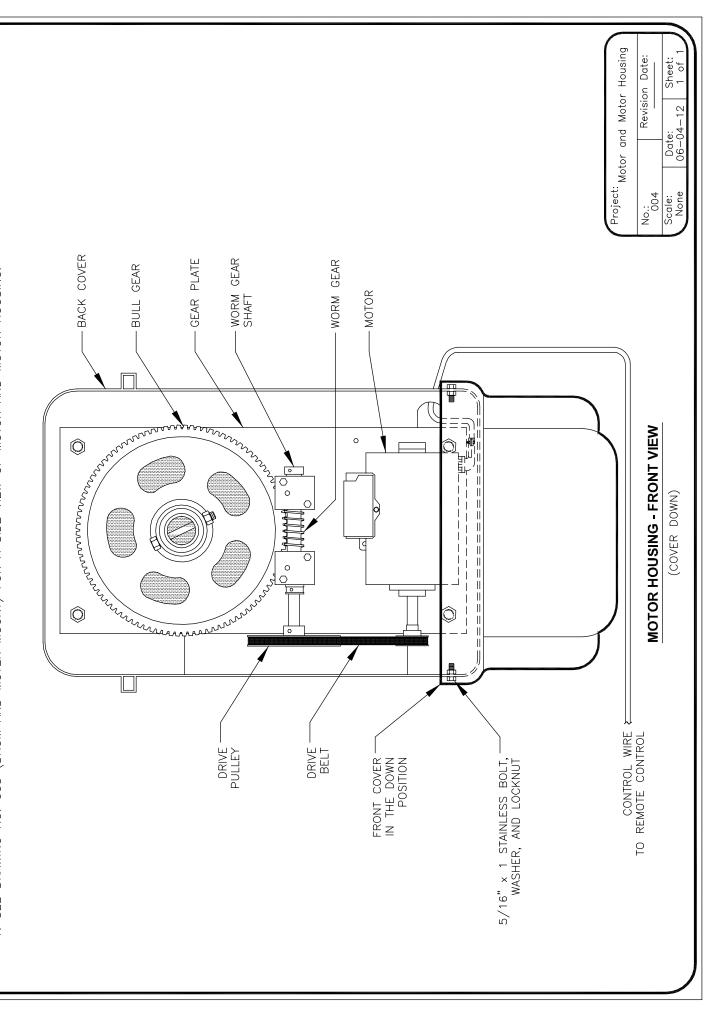
DO NOT USE ANY POWER TOOL WHILE STANDING IN THE WATER. IF ELECTRICITY MUST BE USED NEAR THE WATER, INSURE THAT THE CIRCUIT IS PROTECTED BY A GROUNG FAULT INTERRUPTER.

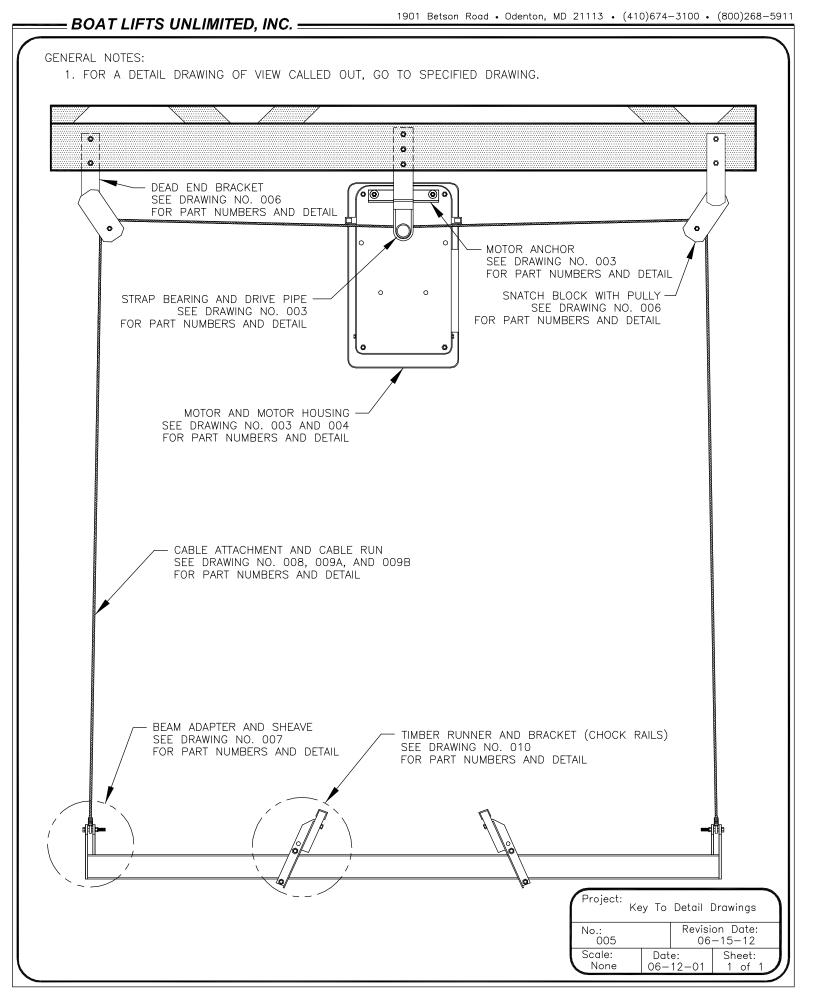
### "BOATHOUSE" MODEL LIFT: 3,000 LB **PARTS LIST** NO. ITEM DESCRIPTION QTY 3/4 HP MOTOR WITH LONG CORD 15' AND BOXED SWITCH 1 GEAR PLATE 2 1 HINGED COVER 3 1 4 OVERHEAD MOTOR ANCHOR BRACKET 1 BEARING PIPE CARRIER 5 2 BEARING PIPE CARRIER BRACKETS 6 4 8 SPACER SLEEVE 1 10" PULLEY 4L360 BELT 10 1 5/8" BORE PLAIN SHEAVES 11 SNATCH BLOCKS 13 4 DEAD END BRACKETS 14 4 1/4" x 20' CABLES WITH NICO AND THIMBLE 15 4" CRADLE BEAMS (CRADLE LIFT ONLY) 2 16 ROLLS 14' CARPET (CRADLE LIFT ONLY) 17 2 TIMBER RUNNER BRACKET 35 8 3/8" x 2 1/2" GALVANIZED CARRAIGE BOLTS (CRADLE LIFT ONLY) 18 8 3/8" GALVANIZED NUTS (CRADLE LIFT ONLY) 19 20 14' WEIGHTED SLINGS (SLING LIFT ONLY-NOT SHOWN) 2 **HARDWARE** 1/2" x 1" GALVANIZED CARRAIGE BOLTS 21 16 1/2" x 1 1/2" GALVANIZED BOLTS 22 2 1/2" x 2" GALVANIZED BOLTS 23 24 1/2" GALVANIZED NUTS 28 25 1/2" GALVANIZED LOCK WASHERS 2 1/2" GALVANIZED FLAT WASHERS 10 26 27 3/16" WIRE CLIPS (CABLE CLAMPS) 4 5/8" x 3" GALVANIZED BOLTS 28 8 29 5/8" x 6" GALVANIZED BOLTS 16 30 5/8" GALVANIZED NUTS 24 STAINLESS STEEL HARDWARE COVERPAK 31 4 5/8" x 3" STAINLESS STEEL BOLTS 32 4 5/8" STAINLESS STEEL LOCK NUTS 33 34 5/8" GALVANIZED WASHERS 16 35 $5/8" \times 1-1/2"$ GALVANIZED HEX BOLTS 36 5/8" GALVANIZED LOCK WASHERS



GENERAL NOTES:

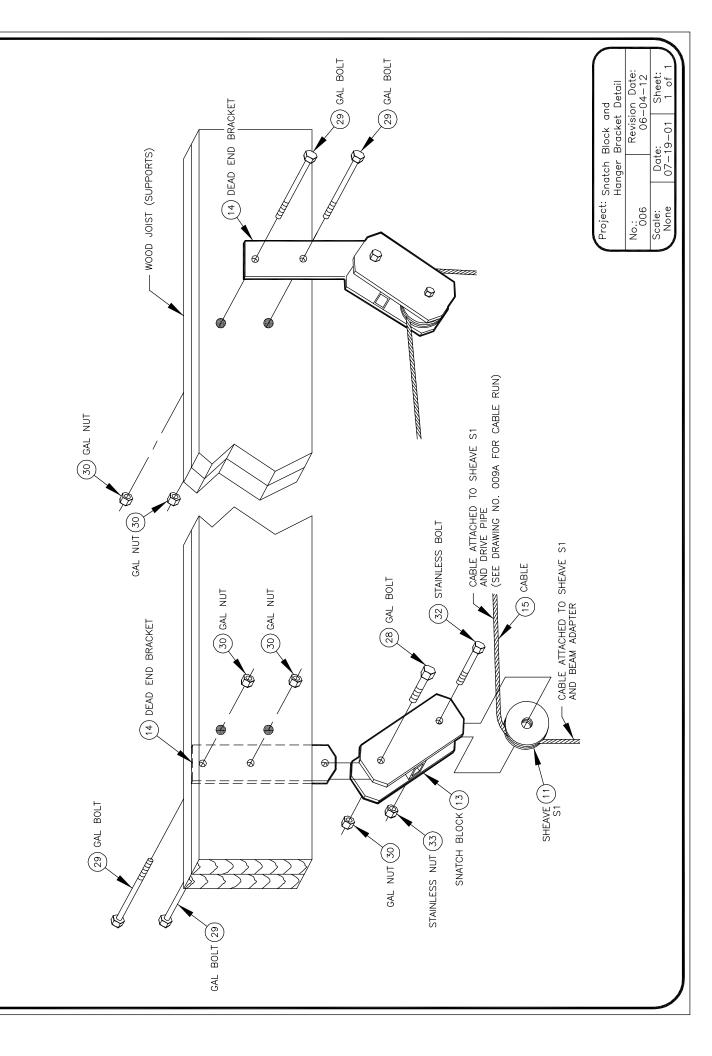
1. SEE DRAWING NO. 003 (DRUM AND MOTER MOUNT) FOR A SIDE VIEW OF MOTOR AND MOTOR HOUSING.





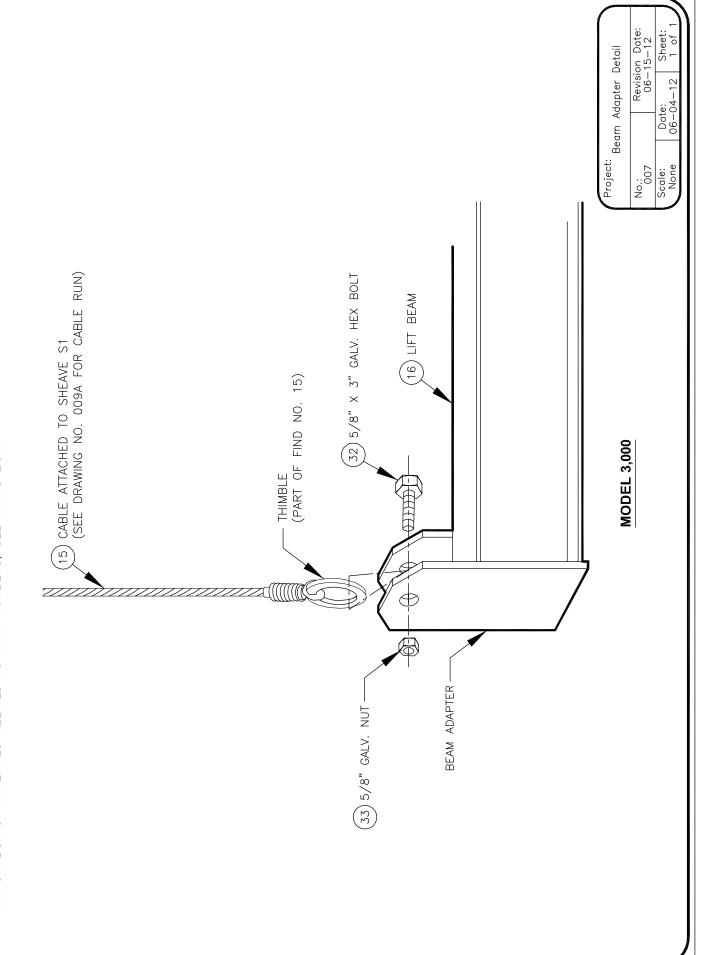


1. FOR LIST OF MATERIALS RELATED TO PART NUMBERS, SEE PARTS LIST.

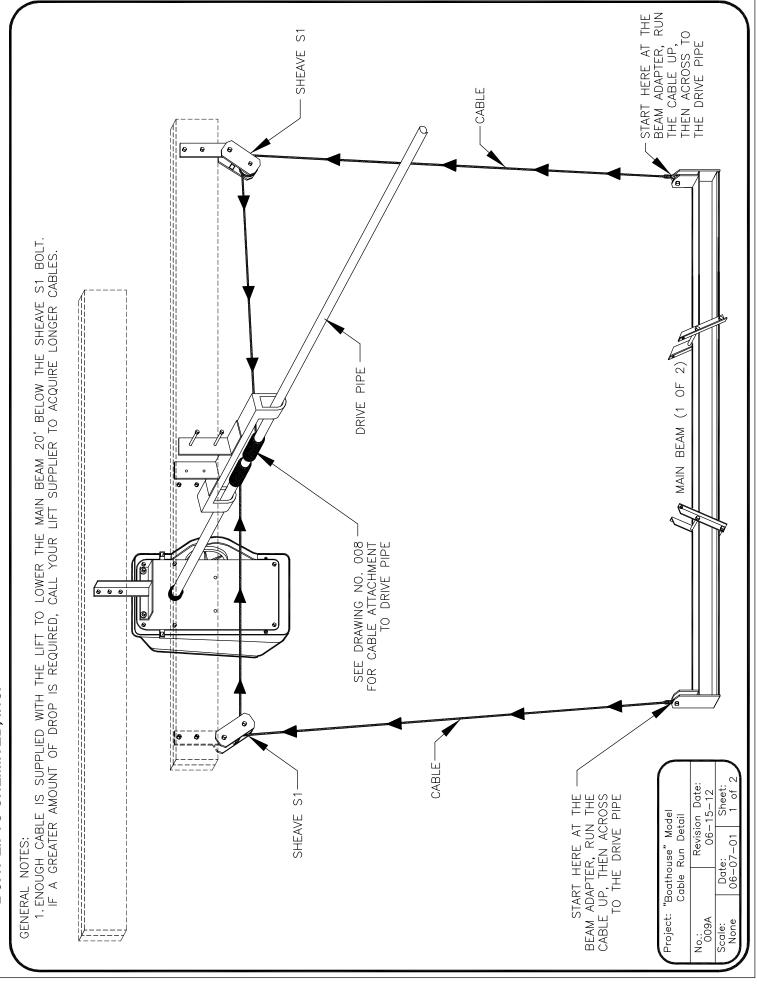


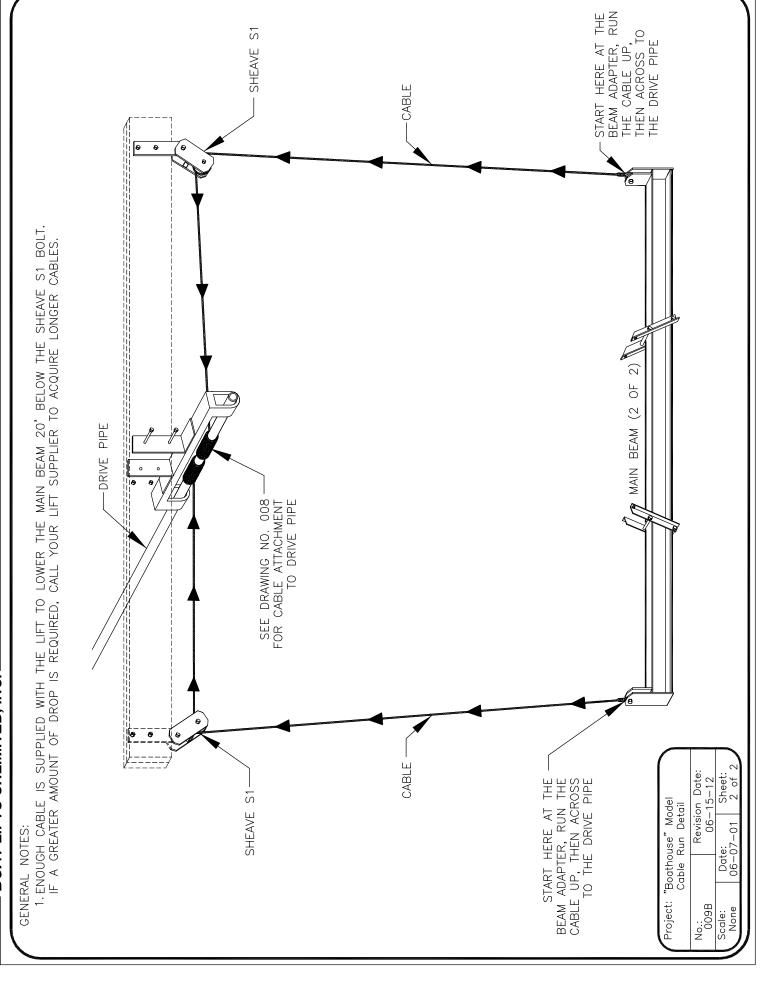


1. FOR LIST OF MATERIALS RELATED TO PART NUMBERS, SEE PARTS LIST.



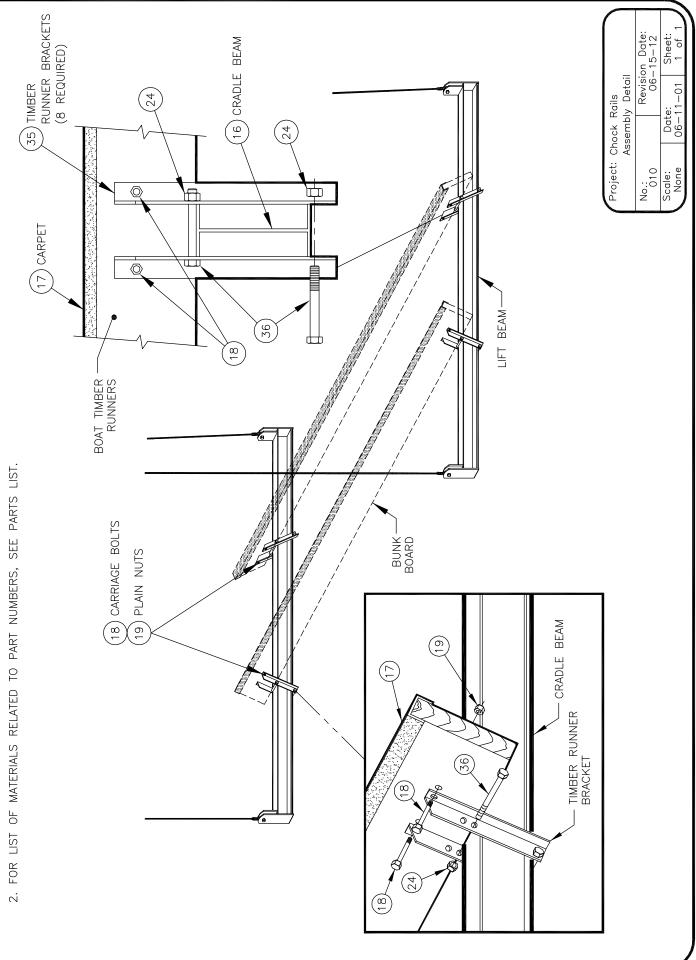
= BOAT LIFTS UNLIMITED, INC. =





## GENERAL NOTES:

1. BUNK BOARDS, IF NOT SUPPLIED, SHOULD BE  $2" \times 8"$  OR  $2" \times 10"$  DIMENSIONAL LUMBER.



# **BOAT LIFTS UNLIMITED, INC.**

## GENERAL NOTES:

- 1. FOR OPTIMUM PERFORMANCE, EQUAL WEIGHT DISTRIBUTION IS REQUIRED OVER BOTH CRADLE ARMS.
- 2. TO OBTAIN EQUAL WEIGHT DISTRIBUTION:
- A. USE BALANCE POINT OF BOAT.
  B. DO NOT USE CENTER OF BOAT LENGTH.

